Biotinylated Human IL-6 Protein, Avitag™, His Tag (MALS verified)

Catalog # IL6-H82Q9





Synonym

IL6,Interleukin-6,BSF2,HSF,IFNB2

Source

Biotinylated Human IL-6, Avitag, His Tag(IL6-H82Q9) is expressed from human 293 cells (HEK293). It contains AA Val 30 - Met 212 (Accession # P05231-1). Predicted N-terminus: Gly

Molecular Characterization



This protein carries an Avi tag (AvitagTM) at the N-terminus, followed by a polyhistidine tag.

The protein has a calculated MW of 24.4 kDa. The protein migrates as 28-30 kDa when calibrated against Star Ribbon Pre-stained Protein Marker under reducing (R) condition (SDS-PAGE) due to glycosylation.

Labeling

Biotinylation of this product is performed using AvitagTM technology. Briefly, the single lysine residue in the Avitag is enzymatically labeled with biotin.

Protein Ratio

Passed as determined by the HABA assay / binding ELISA.

Purity

>90% as determined by SDS-PAGE.

>90% as determined by SEC-MALS.

Formulation

Lyophilized from 0.22 µm filtered solution in PBS, pH7.4 with trehalose as protectant.

Contact us for customized product form or formulation.

Reconstitution

Please see Certificate of Analysis for specific instructions.

For best performance, we strongly recommend you to follow the reconstitution protocol provided in the CoA.

Storage

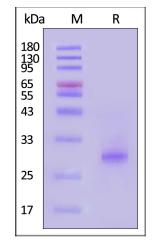
For long term storage, the product should be stored at lyophilized state at -20°C or lower.

Please avoid repeated freeze-thaw cycles.

This product is stable after storage at:

- -20°C to -70°C for 12 months in lyophilized state;
- -70°C for 3 months under sterile conditions after reconstitution.

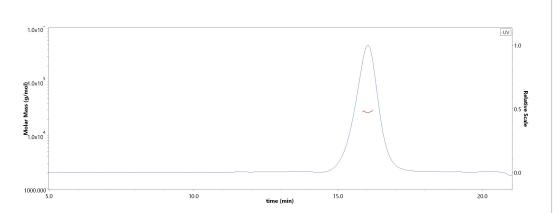
SDS-PAGE



Biotinylated Human IL-6, Avitag, His Tag on SDS-PAGE under reducing (R) condition. The gel was stained with Coomassie Blue. The purity of the protein is greater than 90% (With Star Ribbon Pre-stained Protein Marker).

Bioactivity-ELISA

SEC-MALS



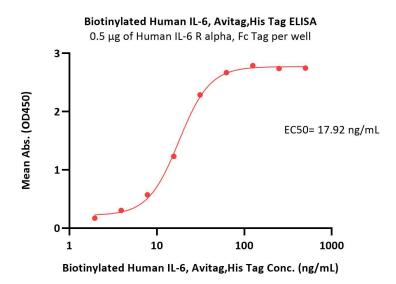
The purity of Biotinylated Human IL-6, Avitag, His Tag (Cat. No. IL6-H82Q9) is more than 90% and the molecular weight of this protein is around 24-34 kDa verified by SEC-MALS.

<u>Report</u>

Biotinylated Human IL-6 Protein, Avitag™, His Tag (MALS verified)







Immobilized Human IL-6 R alpha, Fc Tag (Cat. No. ILR-H5259) at 5 μ g/mL (100 μ L/well) can bind Biotinylated Human IL-6, Avitag,His Tag (Cat. No. IL6-H82Q9) with a linear range of 2-31 ng/mL (QC tested).

Background

Interleukin 6 (IL-6) is also known as HGF, BSF2,HSF, IFNB2 and IL-6, originally identified as a B cell differentiation factor, is a multifunctional cytokine that regulates immune responses, hematopoiesis, acute phase responses, and inflammatory reactions. It is secreted by T cells, macrophages, monocytes, fibroblasts, endothelial cells, et.al. to stimulate immune response to trauma, especially burns or other tissue damage leading to inflammation. Interleukin 6 has been shown to interact with interleukin-6 receptor and glycoprotein. IL-6 is relevant to many disease processes such as diabetes, atherosclerosis, depression, Alzheimer's Disease, systemic, lupus erythematosus, prostate cancer and rheumatoid arthritis. Advanced/metastatic cancer patients have higher levels of IL-6 in their blood. Hence there is an interest in developing anti-IL-6 agents as therapy against many of these diseases.

